

## REGISTRATION OF RESCUE AND RINGING FORM PUBLIC AND CIENTIFIC BRIGADES - ENGLISH

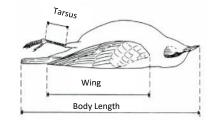
**SOS CAGARRO** 

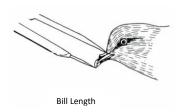
Type of Brigade:	Form CODE <sup>1</sup> :			
□ Public Brigade (BP) □ Scientific Brigade (BC)	///	Parish	/Responsible	/BP (day-month) /BC
U Ocientino Drigade (DO)	Island	Parish	Responsible	(day-month)

## **FICHAC**

Place (building or place, city, parish, Island)						km percorridos: Start End Hora: Start End				_		Person in charge/Initials:			
Start Point <sup>*</sup> : Lat Long															
End Point	i*: Lat	Long.				Date://					Contact	(telen	n.):		
*Coord. sh	nould come in the following format: L	at. 36°56'48	.68"N; Long. 25°	°8'47.69"W.		N⁰ of pe	ople in th	e Brigade: _				(	··· <b>/</b>		
Cory's Code <sup>2</sup>	Coordenates GPS* or exact place of rescue (street no name)	State	Already Ringed?	New Ring (nº)	Date of Ringing	Ringer Initials	Down <sup>3</sup> (código)	Wing (mm)	Weight (g)	Tarsus (mm)	Bill Lenght <sup>4</sup> (mm)	Sex	Place of release / Date	Observations	
		☐ Alive☐ Dead☐ Injured	□ Yes Old Ring No:									□ F □ M			
		☐ Alive☐ Dead☐ Injured	□ Yes Old Ring No:									□ F □ M			
		☐ Alive☐ Dead☐ Injured	□ Yes Old Ring No:									□ F □ M			
		☐ Alive☐ Dead☐ Injured	□ Yes Old Ring No:									□ F □ M			
		<ul><li>□ Alive</li><li>□ Dead</li><li>□ Injured</li></ul>	☐ Yes Old Ring No: ———									□ F □ M			
		□ Alive □ Dead □ Injured	□ Yes Old Ring No: ————									□ F □ M			
		<ul><li>□ Alive</li><li>□ Dead</li><li>□ Injured</li></ul>	□ Yes Old Ring No: ————									□ F □ M			
		☐ Alive☐ Dead☐ Injured	□ Yes Old Ring No:									□ F □ M			
		□ Alive □ Dead □ Injured	□ Yes Old Ring No:									□ F □ M			
		□ Alive □ Dead □ Injured	□ Yes Old Ring No:									□ F □ M			

For more information please email: <a href="mailto:cagarro@azores.gov.pt">cagarro@azores.gov.pt</a> or phone 800 292 800. This form should be kept by the Natural Island Parks and sent to the Regional Directorate for Maritime Policies.





<sup>12</sup> Example of form code: <u>São Miguel/Lagoa/KA/20-10</u>.BC or <u>São Jorge/Velas/DB/20-10</u>.BP. This code HAS TO BE ON THE CARDBOARD BOX, along with the Cory's code (identifying each individual).

<sup>&</sup>lt;sup>3</sup> Código da penugem: 0 - none; 1 - only head; head + neck; only belly; 2 - head + belly OR neck + belly 3 - belly, head and back; 4 - belly, head, back and wings.

<sup>&</sup>lt;sup>4</sup> Optional fields. We recommend any ringer to fill as many fields as possible, to respond to a current study on light pollution and cory's morphology.



## REGISTRATION OF RESCUE AND RINGING FORM PUBLIC AND CIENTIFIC BRIGADES - ENGLISH

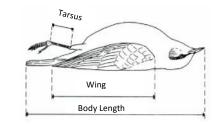
**SOS C**AGARRO

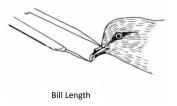
Type of Brigade:	Form CODE1:			
□ Public Brigade (BP) □ Scientific Brigade (BC)	/_ Island	Parish	Responsible	/BP (day-month) /BC
- Scientific Brigade (BC)	Island	Parish	Responsible	(day-month)

## **FICHAC**

Place (building or place, city, parish, Island)  Start Point*: Lat Long  End Point*: Lat Long  *Coord. should come in the following format: Lat. 36°56'48.68"N; Long. 25°8'47.69"W.						Hora: S Date: _	tart	Start End / ne Brigade: _	_	-	Person in charge/Initials:/_ Contact (telem.):			
Cory's Code <sup>2</sup>	Coordenates GPS* or exact place of rescue (street no name)	State	Already Ringed?	New Ring (nº)	Date of Ringing	Ringer Initials	Down <sup>3</sup> (código)	Wing (mm)	Weight (g)	Tarsus (mm)	Bill Lenght <sup>4</sup> (mm)	Sex	Place of release / Date	Observations
		☐ Alive☐ Dead☐ Injured	□ Yes Old Ring No:									□ F □ M		
		☐ Alive☐ Dead☐ Injured	□ Yes Old Ring No:									□ F □ M		
		☐ Alive☐ Dead☐ Injured	□ Yes Old Ring No:									□ F □ M		
		□ Alive □ Dead □ Injured	□ Yes Old Ring No: ———									□ F □ M		
		<ul><li>□ Alive</li><li>□ Dead</li><li>□ Injured</li></ul>	□ Yes Old Ring No: ———									□ F □ M		
		□ Alive □ Dead □ Injured	□ Yes Old Ring No: ———									□ F □ M		
		□ Alive □ Dead □ Injured	□ Yes Old Ring No: ———									□ F □ M		
		□ Alive □ Dead □ Injured	□ Yes Old Ring No: ———									□ F □ M		
		□ Alive □ Dead □ Injured	□ Yes Old Ring No:									□ F □ M		

For more information please email: <a href="mailto:cagarro@azores.gov.pt">cagarro@azores.gov.pt</a> or phone 800 292 800. This form should be kept by the Natural Island Parks and sent to the Regional Directorate for Maritime Policies.





<sup>12</sup> Example of form code: <u>São Miguel/Lagoa/KA/20-10</u>.BC or <u>São Jorge/Velas/DB/20-10</u>.BP. This code HAS TO BE ON THE CARDBOARD BOX, along with the Cory's code (identifying each individual).

<sup>&</sup>lt;sup>3</sup> Código da penugem: 0 - none; 1 - only head; head + neck; only belly; 2 - head + belly OR neck + belly 3 - belly, head and back; 4 - belly, head, back and wings.

<sup>&</sup>lt;sup>4</sup> Optional fields. We recommend any ringer to fill as many fields as possible, to respond to a current study on light pollution and cory's morphology.